## O'Dell Associates 2020 FRP Product Training Session







# FRP Manufacturing Facility in Glade Spring, VA



# 110,000 Square Foot FRP Factory







Jim
Wischhusen
FRP Division Manager



Sam Stelzner
Engineer/Production
Manager
Drafting



Craig Czarnetzki
HVAC/Industrial
Project Estimator

# Strong, Versatile Solutions: Corrosion Resistant FRP Products

Monoxivent is your source for corrosion resistant Fiberglass Fabrication Services.

Monoxivent assists with design, engineering, drawing, manufacturing, inspection, and installation. For many HVAC, Industrial, Water, and Wastewater applications where corrosion is a problem, fiberglass is the material of choice.





# FRP Basics

.....We have to go here



# What is FRP? A specific definition of FRP composites for our purposes is: "A combination of fiber-reinforcement and a polymer matrix."

# And the Matrix is...... The polymer matrix is a thermoset resin with acrylic, polyester, vinyl ester and epoxy resins most often being the matrix of choice.

### **Why Thermoset?**

Composites typically use thermoset resins, which begin as liquid polymers and are converted to solids during the molding process. Because this is irreversible, these polymers are known as thermosets and cannot be melted and reshaped.



### Resins

- Matrix
- Chemical Resistance
- Impact Resistance
- Strong in Compression
- Vinylester
- Polyester
- Acrylic





## Glass

- Reinforcement
- Strong in Tension
- Surfacing Veil
- Chop Strand Mat
- Woven Roving
- Winding Glass



### Filament Wound

- Resin and Glass wound on mandrel
- Great for common simple profiles such as duct
- Reusable mandrel replaces mold
- Shop Fabricated
   Ductwork











## **Hand Lay-Up**

- Resin and Glass applied by hand
- Great for odd shapes and custom projects
- Mold required for each project
- Field Joints
- Field "Modifications"



#### **FRP Configurations:**

#### **SHAPE**

Round, rectangular, and oval are the typical filament wound construction shapes. Upon requests, shapes such as triangular and others are available.




Duct diameters are available from 2"-14', and any rectangular sizes that are required for your projects.

#### **WALL THICKNESS**

Duct wall thickness ranges from 1/8" to 1" (increasing in increments of 1/16"). Wall thicknesses are available for abnormal burial depths or other special loading requirements. Standard ductwork is furnished with the minimum wall thickness as set forth in ASTM D 3982,PS 15-69 and SMACNA Fiberglass standard



# Now we can go there!





## Types of FRP & Markets

- Corrosion Composites
- UnderDuct
- UnderDuct VE







## Types of FRP Applications

Corrosion

HVAC

Vehicle Exhaust

Laboratory

Industrial



## **Corrosion Composites**

- Chemical Exhaust Ductwork
- Odor Control Duct
- Extensive Custom Applications
- Extreme Corrosion Resistance
- Typically VINYLESTERRESIN
- Low flame rating ONLY



## **Products:**

**Duct** 

**Stacks** 

**Tanks** 

**Scrubbers** 

**Flumes** 

Hoods

Dampers

Manholes

**Troughs** 

**Tank Covers** 

**Stack Liners** 

**Baffles** 

Weirs

**Trenches** 

Ladders

**Platforms** 







Pressure Vessels And More!



Stack liner, 6' diameter x 40' section of 200' stack



FRP Odor Control Hoods and Ducting



Dampers
Butterfly shown,
other types
available






Odor Control FRP Duct – Des Moines Wastewater Treatment Plant



Stack with integral curb cover

**Box Scrubber** 







RI Arsenal Plating FRP Exhaust Stacks

## **Types of FRP Applications**

Corrosion

HVAC

Vehicle Exhaust

Laboratory

Industrial





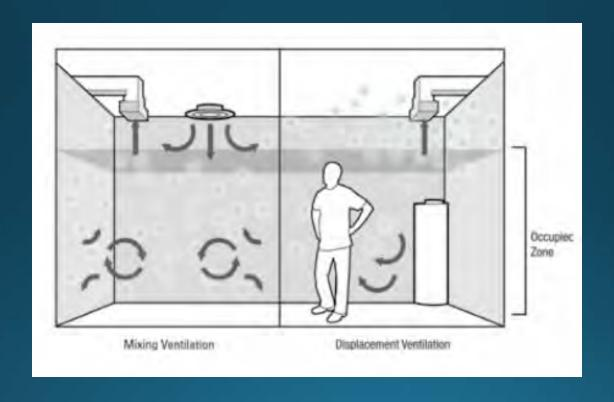


UnderDuct is filament wound with an external layer of resin rich surfacing veil. UnderDuct is offered both as single wall and pre-insulated double wall duct to meet any ventilation needs. Monoxivent 824 Low Smoke Class 1 duct for HVAC and Vehicle Exhaust applications has been approved for direct burial

# Why Is More & More Duct Going Underground?



# **Displacement Ventilation**



#### **Displacement Ventilation with Underground Duct**





# Displacement Ventilation Application Examples

Best Applications = Big Spaces

- Room Height > 9.0 feet
- Churches
- Open Plan Offices
- Atriums and Lobbies
- Restaurants and Casinos
- Theaters and Auditoriums
- Classrooms and Meeting Rooms
- Airports and Train Stations
- Museums and Public Spaces



#### **SMOKE CONTROL DUCT**





# Smoke Control Duct in Spears School of Business at OSU





So the **SOLUTION** is,

Fiberglass
Reinforced
Plastic (FRP)



# **Double Wall Construction**







# **Finished Foam**





# Foam must cure before being used





Bod Wiley Rosered and Young

#### ICC-ES PMG Product Certificate

PMG-1171



Effective Date: November 2019

This listing is subject to re-examination in one year.

www.icc-es-pmg.org | (800) 423-6587 | (562) 699-0543

A Subsidiary of the International Code Council

CSI: DIVISION: 23 00 00—HEATING, VENTILATION AND AIR CONDITIONING (HVAC)

Section: 23 31 00-HVAC Ducts and Casings

Product certification system:

The ICC-ES product certification system includes testing samples taken from the market or supplier's stock, or a combination of both, to verify compliance with applicable codes and standards. The system also involves factory inspections, and assessment and surveillance of the supplier's quality system.

Product: Underground Single Wall & Double Wall Insulated Duct for HVAC Direct Burial Applications

Underground Single Wall Duct for Under Ground Vehicle Exhaust Direct Burial Applications

Listee: Monoxivent

1306 Mill Street Rock Island, IL 61201 www.monoxivent.com

Additional Listee:

Appalachian Plastics Inc. 34001 Glove Road Glade Spring, VA 24340

Compliance with the following codes:

2018, 2015, 2012 and 2009 International Mechanical Code® (IMC) 2018, 2015, 2012 and 2009 International Residential Code® (IRC) 2018, 2015, 2012 and 2009 Uniform Mechanical Code® (UMC)\* 2016, 2013, 2010 and 2007 California Mechanical Code® (CMC) 2015, 2010 National Building Code of Canada® (NBC)\*\*

#### Compliance with the following standards:

ICC-ES LC1014-2016, PMG Listing Criteria for Underground Plastic Air Ducts ICC-ES EG290, Evaluation Guideline for Underground Plastic Air Ducts ASTM D2412-2011(2018), Standard Test Method for Determination of External Loading Characteristics of Plastic Pipe by Parallel-Plate Loading ASTM E84-2019b, Standard Test Method for Surface Burning Characteristics of Building Materials UL 723 10<sup>th</sup> Edition Sept 2008, Test for Surface Burning Characteristics of Building Materials ASTM C518-2017, Standard Test Method for Steady-State Thermal Transmission Properties by Means of the Heat Flow Meter Apparatus NSF Protocol P374-2010, Air Duct Thermal Efficiency Performance

APPROVED
for both HVAC
and Vehicle
Exhaust
Applications

COMPLIANCE
with IMC, IRC,
UMC, CMC AND
NBC (Canada)



<sup>\*</sup>Uniform Mechanical Code is a copyrighted publication of the International Association of Plumbing and Mechanical Officials.

<sup>&</sup>quot;National Building Code of Canada is a copyrighted publication of the National Research Council Canada



#### Laboratory Report

UL 85 John Road Canton, MA 02021 Phone: 781-821-2200 Fax: 781-821-9266

www.UL.com

Folder # 1408681 Project # 4786337200	Supplier	UL- Northbrook
Report Date: 7/23/14	Client Reference	N/A
	Inventory ID	428990
UL-Northbrook Attn: Janet Burton	Client Sample ID	#1850090-6 4"x4" Coated Plaques File# SV29 77 7
333 Pfingsten Rd. Northbrook, IL 60062	Lot#	N/A
Totalorous, 12 ovod2	UPC	N/A

Test	Method	Results
Microbiological		
Mold Growth & Humidity Test Overall	UL 181	Pass
Evidence of Joint Opening or Separation	UL 181	No
Evidence of Deformation or Delamination	UL 181	No
Significant Mold Growth	UL 181	No
Spread of Mold Beyond Inoculated Area	UL 181	No

# Monoxivent UnderDuct has successfully passed UL 181 testing for Mold Growth



# UnderDuct Originally designed for underground, has been used ABOVE!



Auditoriums
Auto Exhaust
Aquatic Centers
Banks
Botanical Gardens
Churches
High Rise Office
Hospitals
Laboratories

Libraries
Parking Garages
Residences
Restaurants
Schools
Super Markets
Swimming Pools
Water Parks
Zoos

# **Corrosion Above Ground Too!**






**Kansas City Zoo Penguin Exhibit** 

## **UnderDuct Installation:**

Under slab installation is typically started on a 4" bed of pea gravel or sand in a graded trench with good drainage. With duct sections and the register boots bonded in place the system can be covered with sand or pea gravel, and the floor slab may be poured without delay. Register Boots and Transitions may also be specified with FRP construction.

Underduct is manufactured with a resin rich veil on the OD and ID assuring a water tight duct. The field joints should be made using the wet lay-up method as described in the installation instructions in order to assure a leak proof system.



## **Green Building with UnderDuct**

Underground FRP Duct is Environmentally Sound Due to the 'green' aspects of our fiberglass reinforced plastic under slab duct, FRP duct is a key component of sustainable building. The quality and strength of our FRP duct means a longer life, which saves resources, and maximized airflow uses energy more efficiently.



#### UnderDuct's "Green" Benefits:

- Smooth and Efficient Air Flow means less horsepower needed
- Energy Savings with Insulated FRP Duct means less heating and cooling capacity required
- Resistance to Mold, Corrosion, Leakage, Moisture Damage
- 824 Low Smoke and Flame Class 1 Rating
- Long-life Duct
- Allows for "Open Concept" Design in Buildings
- Under slab supply duct shortens building height, using less materials
- Duct is custom made for each job which minimizes material waste
- Installation is quicker, requiring less energy to install







#### Benefits of UnderDuct in Greenhouse Application

- ICC-ES approved for Direct Burial without concrete encasement
- Class 1 rating for both low flame and low smoke per ASTM E 84 testing
- Passed UL 181 test for Mold Growth and Overall Humity
- Available in single wall or double wall factory insulated construction (R-6, R-10, R-14 insulation values)
- Custom sizes and shapes
- Factory manifolded to reduce installation time
- Impervious to water and corrosion



# Speaking of Green...

FRP is the perfect material choice for use in Grow House Applications of any kind

# **Types of FRP Applications**

Corrosion

HVAC

Vehicle Exhaust

Laboratory


Industrial



### VE Duct – A Better Idea

Monoxivent started with vehicle exhaust equipment in the 1950's. Crawford Company, our parent company, acquired Monoxivent in 2000 and expanded the line to include all "source capture" applications including: Vehicle Exhaust, Welding fume exhaust, Dust Collection, etc.. Monoxivent's in floor vehicle exhaust system has long been used in car dealerships and maintenance shops. In the past galvanized or PVC duct was used. PVC cannot take the heat and galvanized corrodes and leaks





# VE Duct is the only duct that meets the specific needs for underground vehicle exhaust systems:

- Corrosion Resistance to exhaust gas and condensate
- Corrosion Resistance to ground conditions
- Heat tested to 500 F
- Approved for direct burial no concrete encasement required.
- VE duct is the only ICC listed Vehicle Exhaust duct, certified to meet building codes.



Minnesota State Univ., Winona, MN





But King Koppel and Young

#### ICC-ES PMG Product Certificate

PMG-1171



Effective Date: November 2019

This listing is subject to re-examination in one year.

www.icc-es-pmg.org | (800) 423-6587 | (562) 699-0543

A Subsidiary of the International Code Council®

CSI: DIVISION: 23 00 00—HEATING, VENTILATION AND AIR CONDITIONING (HVAC)

Section: 23 31 00-HVAC Ducts and Casings

Product certification system:

The ICC-ES product certification system includes testing samples taken from the market or supplier's stock, or a combination of both, to verify compliance with applicable codes and standards. The system also involves factory inspections, and assessment and surveillance of the supplier's quality system.

Product: Ned Conserved Single Well & Bookle Well Involved Does to 18MC Direct Burlet Application

Underground Single Wall Duct for Under Ground Vehicle Exhaust Direct Burial Applications

Listee: Monoxivent

1306 Mill Street Rock Island, IL 61201 www.monoxivent.com

#### Additional Listee:

Appalachian Plastics Inc. 34001 Glove Road Glade Spring, VA 24340

#### Compliance with the following codes:

2018, 2015, 2012 and 2009 International Mechanical Code® (IMC) 2018, 2015, 2012 and 2009 International Residential Code® (IRC) 2018, 2015, 2012 and 2009 Uniform Mechanical Code® (UMC)\* 2016, 2013, 2010 and 2007 California Mechanical Code® (CMC) 2015, 2010 National Building Code of Canada® (NBC)\*\*

#### Compliance with the following standards:

ICC-ES LC1014-2016, PMG Listing Criteria for Underground Plastic Air Ducts ICC-ES EG290, Evaluation Guideline for Underground Plastic Air Ducts ASTM D2412-2011(2018), Standard Test Method for Determination of External Loading Characteristics of Plastic Pipe by Parallel-Plate Loading Characteristics of Plastic Pipe by Parallel-Plate Loading ASTM E84-2019b, Standard Test Method for Surface Burning Characteristics of Building Materials UL 723 10<sup>th</sup> Edition Sept 2008, Test for Surface Burning Characteristics of Building Materials ASTM C518-2017, Standard Test Method for Steady-State Thermal Transmission Properties by Means of the Heat Flow Meter Apparatus



Underground Single Wall
Duct for Under Ground
Vehicle Exhaust Direct
Burial Applications



NSF Protocol P374-2010, Air Duct Thermal Efficiency Performance

<sup>\*</sup>Uniform Mechanical Code is a copyrighted publication of the International Association of Plumbing and Mechanical Officials.

<sup>&</sup>quot;National Building Code of Canada is a copyrighted publication of the National Research Council Canada

#### Identification

The Monoxivent underground duct and fittings described in this listing are identified by a permanent label bearing the manufacturer's name (Monoxivent) and/or trademark, the product name, model number and the ICC-ES PMG listing mark.

#### Installation:

Installation of Monoxivent underground HVAC Duct and fittings must comply with the manufacturer's published installation instructions and the applicable codes.

<u>Flood Plain Elevation</u>: Product was tested to withstand a pressure equivalent to 12 feet water column pressure for 7 days with no leakage. Product may be installed right on the sub-grade of excavation without any further sub material being required except when it is bedrock then a sub soil such as sand or construction grade fill or pea gravel may be used under the duct.

#### Models:

#### **Underground HVAC Duct and Fittings:**

The Monoxivent underground HVAC duct and fittings are an underground air duct and fitting system for use in forced-air heating and cooling systems in accordance with Section 603.8 of the IMC, Section M1601.1.2 of the IRC, or Section 602.0 of both the CMC and the UMC, as applicable. See Table 1, below.

Single wall ducts and fittings are made of fiberglass reinforced thermoset resin. Double wall ducts and fittings are made of fiberglass reinforced thermoset resin as inner and outer layers, with closed cell polyurethane foam inserted in-between as the insulation material. Both single wall and double wall straight ducts have a minimum pipe stiffness of 8 psi (55kPa) at 5 percent deflection when tested in accordance with ASTM D2412. See Table 2, below.

<u>Surface Burning Characteristics</u>: Fiberglass reinforced thermoset resin has a flame spread index of 25 or less and a smoke development index of 50 or less when tested in accordance with ASTM E84. Closed cell polyurethane foam complies with section 2603.3 of the *International Building Code*<sup>®</sup> and has a flame spread index of 25 or less and a smoke development index of 450 or less when tested in accordance with ASTM E84.

<u>Thermal Resistance</u>: when tested in accordance with ASTM C518, single wall with a total thickness of 0.125 inch has a thermal resistance value of R1; double wall with a total thickness of 1.25 inches (1 inch polyurethane foam enclosed by a 0.125 inch of fiberglass inner and a 0.125 inch fiberglass outer layer) has a thermal resistance value of R6.

The Monoxivent underground HVAC duct and fittings are designed for use in systems with a maximum rated positive pressure equivalent to 10 inch water column and a maximum rated negative pressure of 5 inch water column in accordance with Section 603.3 of the IMC.

#### **Underground Vehicle Exhaust Duct and Fittings**

Single wall ducts and fittings made of fiberglass reinforced thermoset resin having a flame spread index or 25 or less and a smoke development index or 50 or less when tested in accordance with ASTM E84, and having a stiffness that exceeds the requirements in ICC-ES LC1014 when tested to ASTM D2412 at elevated temperatures (See Table 3 for test result.), are suitable for use to convey vehicle exhaust gases in accordance with section 510.8 of IMC. Material compatibility and suitability are subject to evaluation and approval by authority having jurisdiction.

The Monoxivent underground Vehicle Exhaust duct and fittings are designed for use in systems with a maximum rated negative pressure of 10 inch water column.



# Underground Vehicle Exhaust Duct and Fittings

"...and having a stiffness that exceeds the requirements in ICC-ES LC1014 when tested to ASTM D2412 at elevated temperatures (See Table 3 for test results)

# IMC 510.8, Duct Construction:

"Nonmetallic ducts utilized in systems exhausting nonflammable corrosive fumes or vapors shall be listed and labeled.

Nonmetallic duct shall have a flame spread rating of 25 or less and a smoke-developed rating of 50 or less, as tested in accordance with ASTM E 84. Ducts shall be approved for installation in such an exhaust system."











Markquart Motors, Chippewa Falls, WI



Underground Systems Floor Outlet - Plug-in Type Non Self Storing, 23820-P

#### TECHNICAL INFORMATION

PROJECT:
LOCATION:
ARCHITECT:
ENGINEER:
SALES ENGINEER:
DATE:

www.monoxivent.com

info@monoxivent.com

309-794-1000

Page: UES-4

MODEL 23820-P (Plug-in Non-Self Storing) - FOR 3" SINGLE/DUAL PLUG-IN, FOR 4" PLUG-IN, FOR 5" PLUG-IN, FOR 6" PLUG-IN. 23820-P: Exhaust Outlet Tailpipe Adapter Plug-in Style (See Accessories) SIDE VIEW 90 degree Plug-in Elbow Lay-Flat Door Concrete Floor Body Floor Outlet 11"-17" Flange Saddle Main Underground Duct -Air Flow Pitch 1" in 40' TOP VIEW Floor Outlet Door Flange Single Single Lay first door is opened, exposing the inner plate that will have one of the combinations denoted by "A" in the top view (above). The hose/plug-in elbow is inserted into the "A" opening, which completes the connection from the floor outlet to the vehicle. (Hose, typically, is stored on a wall structure or column within the building.) NOTE: Above system is used with Monoxivent's VE Duct.

# UDVE is used with Both Self-Storing & Plug-In Systems

UNITER CROUND SENNUST SYSTEM



Underground Systems Floor Outlet - Self Storing Assembly

#### TECHNICAL INFORMATION

PROJECT:
LOCATION:
ARCHITECT:
ENGINEER:
SALES ENGINEER:
DATE:

www.monoxivent.com

info@monoxivent.com

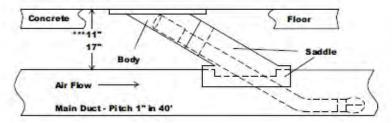
309-794-1000

Page: UES-3

• MODELS: 23816 - FOR 3" HOSE: 23818 - FOR DUAL 3" HOSE; 23817 - FOR 4" HOSE: 23819 - FOR 5" HOSE; 23826 - FOR 6" HOSE -

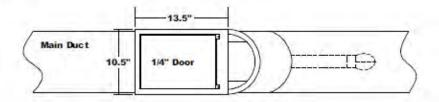
#### SIDE VIEW

\* LAY FLAT DOOR & FLOOR FLANGE



NOTE: This dimension can be increased or decreased

#### TOP VIEW



#### PRODUCT FEATURES:

DOOR - 1/4", 4-way Structural Solid Steel Plate - 9" x 11" Zino Coated

FLOOR FLANGE - 14 Gauge Stamped Seel Plate Zinc Coated

BODY - 20-Gauge 304 Stainless Steel

SADDLE - 20-Gauge 304 Stainless Steel

NOTE: Above system is used with Monoxivent's VE Duct.

BEHAUST SYSTEMS

# Source Capture Quotes are Separate from FRP Quotes

NAC	700	1	321	TE	N-F	г
MC	J٦		ΚĿ	VE	IN	r
STATE OF	COLUMN	<b>COLUMN</b>				

Underfloor Refuse Clean Out Series: REFCO

#### TECHNICAL INFORMATION

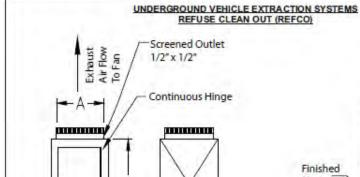
PROJECT:	
LOCATION:	
ARCHITECT:	
ENGINEER:	
SALES ENGINEER:	
DATE:	

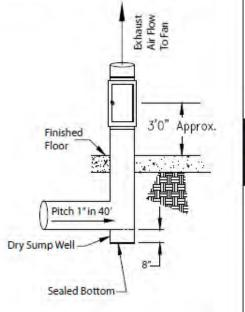
www.monoxivent.com

info@monoxivent.com

309-794-1000

Page: UES-7





44.24			
Model.	A	В	C
REFCO-10	10	16"	12"
REFCO-12	12	16"	14"
REFCO-14	14"	16"	16"
REFCO-16	16"	16"	18"
REECO-18	185	167	201

The REFCO Series offers refuse clean out plenums that are designed as a debris trap to protect the exhaust fan, while providing access to the underground ducting system through the riser duct for accumulated refuse and insertion of a sump pump to eject water should the system become flooded.

The refuse clean out shall be constructed of (minimum) 20gauge galvanized steel with stainless steel continuous hinge, access door and latch. A screen mesh of 1/2" x 1/2" shall be provided across the outlet opening.

Note - factory reserves the right to change dimensional data without notice.

09 - 07



# REFCO Included in Source Capture Package

# **Types of FRP Applications**

Corrosion

HVAC

Vehicle Exhaust

Laboratory

Industrial



# **Specialty Fiberglass Duct**

- More often the requirements call for Corrosion Resistance and a Class 1 duct material, with a flame spread of less than 25 and a smoke development of less than 50.
- Monoxivent's design and manufacturing expertise goes back 40 + years in Corrosion and HVAC fiberglass duct.
- Our Hybrid / Lab Duct has bridged the gap and is fast becoming a standard product for Monoxivent.

# Northwestern University Evanston, IL

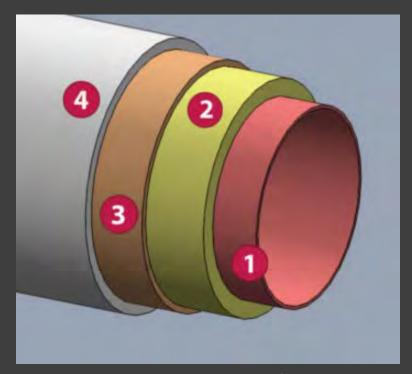
Congested Installation





Minimal Field Joints

# **Hybrid Duct**




- 1. Vinylester Interior Fire Retardant Corrosion Liner
- 2. Modified Acrylic Structural Layer Class 1 Rated for Low Smoke & Low Flame
- 3. Modified Acrylic Exterior Class 1 Rated for Low Smoke & Low Flame
- 4. Exterior Coating Factory Applied Corrosion Resistant Gel Coat

### The Result....

#### LABORATORY FUME HOOD DUCT & HYBRID CF DUCT

Lab Duct can handle a wide variety of chemical fumes, including strong acids and caustics. Condensate formed in the duct system can concentrate these chemicals due to evaporation, making them even more corrosive. Because a Lab is considered occupied space, the structural and exterior surface of the duct requires a low smoke and flame rating per UL-181, as well as low fire-gas toxicity. This product blends the interior corrosion barrier with an exterior Class 1 duct material.



#### Applications:


- Hospitals
- Exposed Vehicle Exhaust Duct
- Aquariums
- Swimming pools
- Dog kennels
- Laboratories







**Uranium Enrichment Facility** 



# Battery Charging Exhaust Duct

This duct was part of drawings sent as an RFQ for a diesel Source Capture project

# American Airlines Hangar O'Hare Airport Fuel Tank Exhaust Duct



## **Electrically Conductive Internal Veil**



# **Stainless Steel Grounding Lugs at All Connections**











# **Types of FRP Applications**

Corrosion

HVAC

Vehicle Exhaust

Laboratory



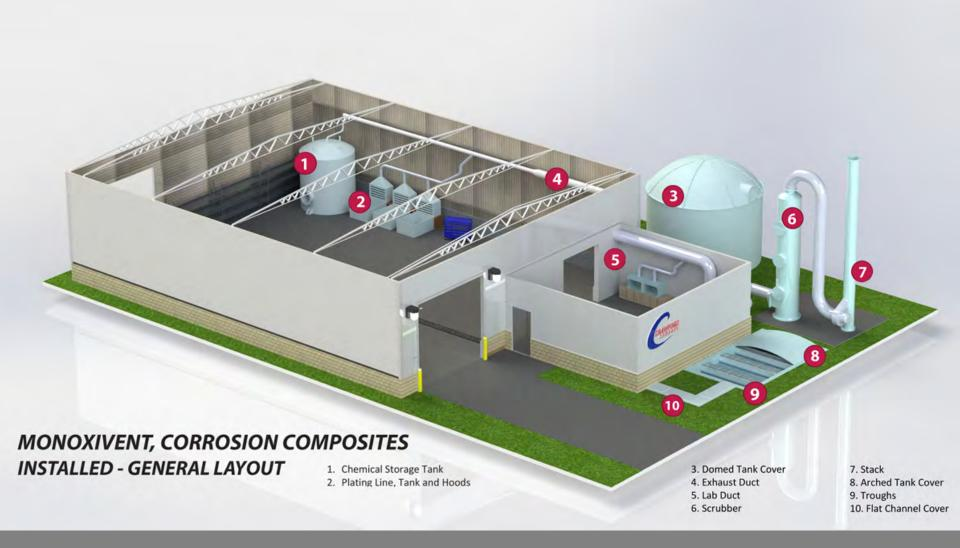
Industrial

# **Industrial Market**





# FRP in Industry






GEA **Process Systems** Fluid Bed Dryer Plenum



Wet
Precipitator
Scrubber
System



Corrosion Resistant Fiberglass Tank




# John Deere FRP Platform Base







**Photo Lab FRP Hoods** 



Rock Island Arsenal FRP Canopies



Rock Island
Arsenal
FRP
Canopies

Monoxivent FRP offers a complete line of fiberglass fittings to complete your FRP Duct system. These quality fittings made from fiberglass composite materials are designed and manufactured to the highest standards. Field joints within the corrosion resistant product line are made using the wet lay-up method using a glass, resin wrap.

Monoxivent FRP products are factory manifolded to the greatest extent possible to save on installation cost and there are several types of field connections available depending on the application.




# How do I...?

### Wet Lay-Up / ASTM Standard











### WET LAY-UP

The preferred method for joining Monoxivent FRP duct in the field is the ASTM D3982 Butt & Wrap Method. This method can be used on all FRP applications.

### L3 Connection / Low VOC, Low Dust, LEED driven









### L3 CONNECTION (LOW DUST, LOW VOC, LEED DRIVEN)

To comply with LEED requirements of dust and VOC control, Monoxivent offers the L3 Connection System. A protective strip that is removed on the job site is incorporated into the duct and fittings during the fabrication process; this eliminates dust normally associated with joining fiberglass. Simply peel the strip, apply the specially designed Low VOC adhesive and grab the extra LEED points!

### L3 Benefits:

- . No dust from grinding
- Low VOC in adhesive
- Tested to 15 PSI
- Meets LEED specification requirements



ASTM
D3982 Butt
& Wrap
Method

Low
VOC/Low
Dust LEED
Driven Joint

# For LEED Projects...

## LOW VOC COUPLING TO JOIN MONOXIVENT FRP DUCT: THE L3 CONNECTION

To comply with LEED requirements of dust and VOC control, Monoxivent offers the L3 Connection System. A protective strip that is removed on the job site is incorporated into the duct and fittings during the fabrication process; this eliminates dust normally associated with joining fiberglass. Simply peel the strip, apply the specially designed Low VOC adhesive and grab those extra LEED points!


### L3 Connector - Benefits:

- · No dust from grinding
- . Low VOC in adhesive
- . Tested to 15 PSI
- Meets LEED specification requirements











### Double Wall Connection / with alignment sleeve









# Double Wall UnderDuct Alignment Ring

### DOUBLE WALL UNDERDUCT CONNECTION

Monoxivent now supplies a standard double wall connection that incorporates an FRP alignment sleeve with every field joint. Installation is made easier with the added benefit of eliminating gaps for a higher quality finished duct system.

### Dry Connection / with internal sleeve










### SMACNA DRY FIT - UNDERGROUND DUCT CONNECTION OPTION

For underground installations where high water table is not an issue, a dry joining method is available as recommended by SMACNA. This joint consists of a screwed internal metal sleeve, UL Listed non-hardening waterproof duct sealant and an external polyethylene-backed butyl rubber tape.

SMACNA
Recommended
"Dry Fit" Joint
Option

# Coming May 2020

# Grip Seal Clamping System for Underground Applications



0

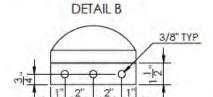
0

В

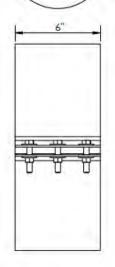
0

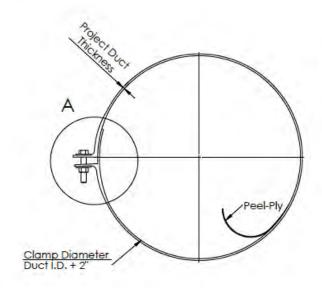
# FRP Solutions

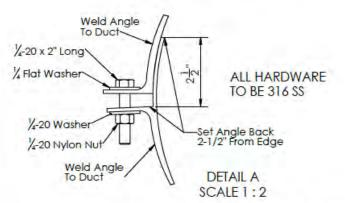
### by Monoxivent® UNDERDUCT CLAMP











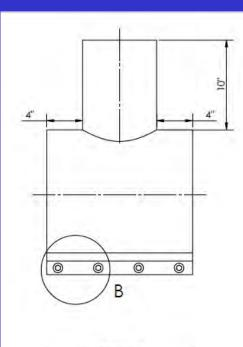
		HAME	DATE 4-29-2019	Monoxivent 1306 Mill St. Rock Island, IL 61201  TITLE: Underduct Clamp			
PROPRETARY AND COMPONITIAL THE INFORMATION CONTAINED IN THE DRAWING IS THE SOLE PROPRETY OF MONITORINE. ANY ERPRODUCTION HAVE ON THE PROPRETY OF MONITORINE AND THE PROPRETY OF A MONITORINE AND MINIOR THE PROPRETY OF A C	DRAWN	oc					
	REVISION 1	cc	7-2-2019				
	REVISION 2						
	REVISION 3						
	REVISION 4						
	REVISION 5			B	DWG. NO.	REV	
	REVISION 6						
S PROHISTON OF MONOXVER	REVISION 7			SHEET 1 OF 1			

### Notes:

- Clamp will be filament wound
- Resin to be Monoxivent 824 for low smoke low flame
- Exterior to Duct System to have a Light Gray Gel Coat







Tap ID + 8"

# FRP Solutions

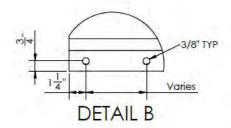
by Monoxivent\* UNDERDUCT CLAMP WITH 90 DEG TAP

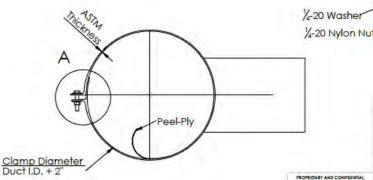
1/20 x 2" Long

1/4 Flat Washer

THE INFORMATION CONTAINED IN THIS DRAWING IS THE SOLE PROPERTY OF

PART OR AS A WHOLE WITHOUT THE







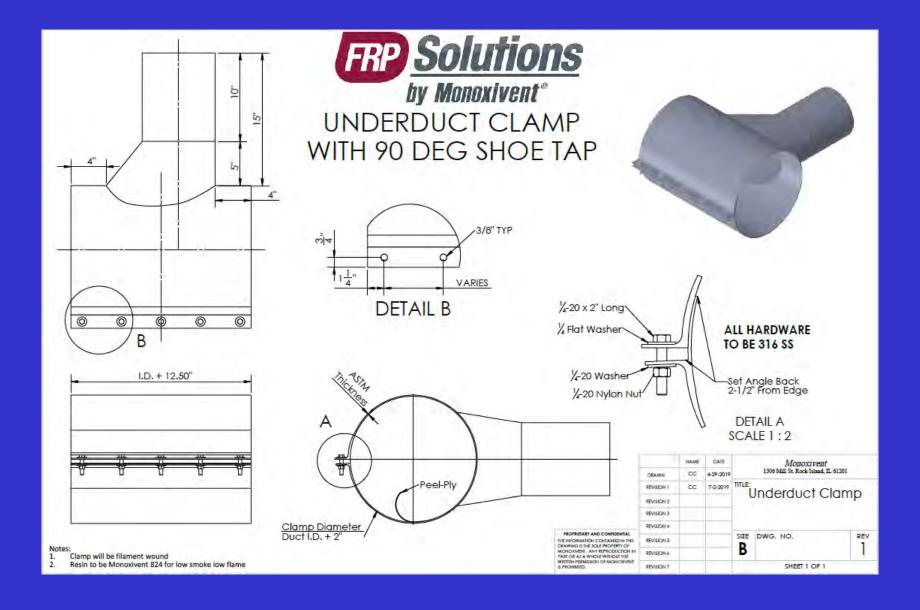
22

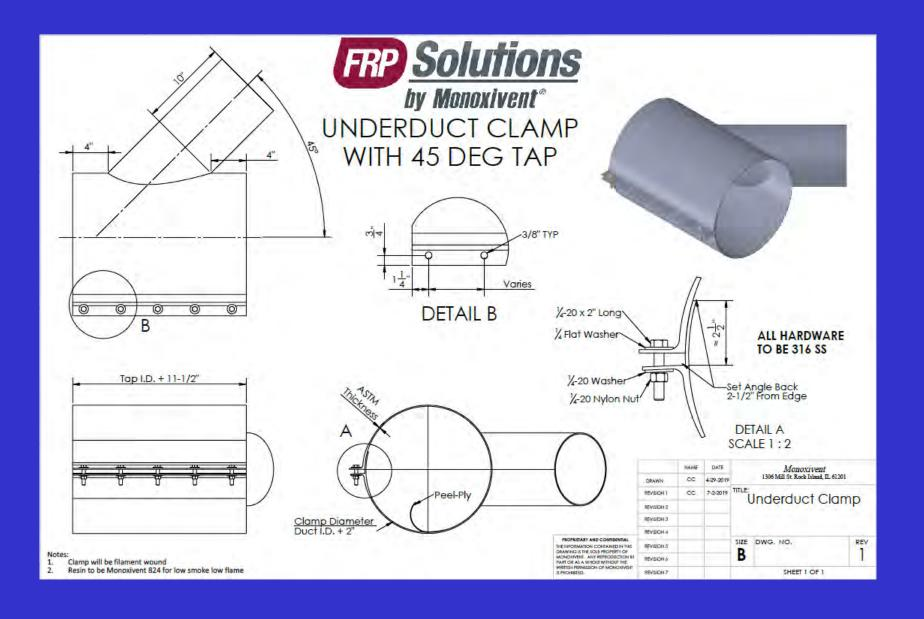


HAME DATE Monoxivent 1306 Mill St. Rock Island, IL 61201 CC 4-29-2019 REVISION 1 CC Underduct Clamp REVISION 2 REVISION 3 REVISION 4 SIZE DWG. NO. REV REVISION 5 MONOXIVENT. ANY REPRODUCTION IN REVISION A SHEET 1 OF 1 REVISION 7

Clamp will be filament wound

Resin to be Monoxivent 824 for low smoke low flame







### **CONTACT INFO:**

Web: www.monoxivent.com

www.fiberglass-duct.com

Email: info@monoxivent.com

Phone: TF 877-608-4383, 309-794-1000

Fax: 309-794-1020









